# **Comparative Market Analysis**

## 138 Ardmore Dr, Ferndale, MI 48220

APN: 24-25-34-204-007 Oakland County Data as of: 01/20/2024



Bedrooms: 4 Year Built: 1925 **Bathrooms:** 2 Square Feet: 1,350

Status: Off Market

Distressed:

Ownership: Individual

Occupancy: Non-Owner Occupied **Property Type:** Single Family (SFR) **Owner Name: ROSEN JAMES M Mailing Address:** 6030 ROCKTON CT

CENTREVILLE, VA 20121

Comparables

**Properties:** 38 Avg. Sale Price: \$283,295

Days on Market: 48

Opportunity

**Estimated Value:** \$293,031 **Estimated Equity:** \$186,010 Mortgage Balance: \$107,021 **Monthly Rent:** \$1,435

\$0

#### **Property Description:**

A PARCEL OF LAND LOCATED IN THE STATE OF MI, COUNTY OF OAKLAND, WITH A SITUS ADDRESS OF 138 ARDMORE DR, FERNDALE, MI 48220-2819 C014 CURRENTLY OWNED BY ROSEN JAMES M HAVING A TAX ASSESSOR NUMBER OF 24-25-34-204-007 AND BEING THE SAME PROPERTY MORE FULLY DESCRIBED AS N-TRACT: BLOCK: LOT: 113 AND DESCRIBED IN DOCUMENT NUMBER 100143 DATED 03/31/2017 AND RECORDED 05/23/2017.

**Last Market Sale** 

Seller: **DEVELOPMENT TODAY LLC** 

**Buyer: ROSEN JAMES M** 05/23/2017 Rec. Date: Sale Date: 03/31/2017 Sale Price: \$177,000

**Current Listing Status** 

Status: Sold Date: 05/2017 Price: \$177,000/est

#### **Active Foreclosure Status**

Liens:

There is no foreclosure data available.

#### **Association Information**

Туре	Name	Fee Type	Fee Amount	Fee Frequency
Home Owner Association		Home Owner Assessments Fee	\$145	

#### **Property Details - Public Record**

Land Use: Single Family Residential Lot Size: 3,964 SqFt. Stories: **Parking Spaces:** 1.5 Zoning: Living Area: 1,350 SqFt. Pool: Parking Type: Year Built: 1925 Bedrooms: 4 Fireplace: Interior Wall:

Bathrooms: 2 Heating: FORCED AIR Exterior Wall: Siding (Alum/Vinyl) Style:

Basement: Unspecified Basement Total Rooms: 8 Cooling: None Price / Sq.Ft. \$131

**Open Liens** 

Owner 1: ROSEN JAMES M **Combined Loan To Value:** 36.52 % **Estimated Equity:** Owner 2: \$186,010

Date	Position / Type	Amount	Lender	Borrower(s)	Loan Type	Term
03/27/2017	1st / Trust Deed/Mortgage	\$123,900	Independent Bank	Rosen James M	Adjustable Rate	30 Years

## **Involuntary Liens**

Date	Туре	Amount Debtor	Petitioner	Document #
There is no	involuntary lien data available.			

#### **Prior Loan History**

Date	Position / Type	Amount	Lender	Borrower(s)	Loan Type	Term
09/22/2016	1st / Trust Deed/Mortgage	\$31,981	Grace Lau	Development Today Llc	Conventional	30 Years
08/25/2016	1st / Trust Deed/Mortgage	\$130,000	Cannon Farms Llc	Development Today Llc	Conventional	30 Years
09/22/2016	1st / Trust Deed/Mortgage	\$58,358	Equity Trust Co	Development Today Llc	Conventional	30 Years
08/25/2016	1st / Trust Deed/Mortgage	\$130,000	Cannon Farms Llc	Development Today Llc	Conventional	

#### **Transfers & Conveyances**

Date	Document Type	Transaction Type	From	То	Amount
There is no transfer data available.					

## **Ownership History (Full Value Transfers)**

Date	Document Type	Transaction Type	Seller	Buyer	Amount
03/31/2017	Warranty Deed	Arm's-length Residential	Development Today Llc, Faital Alan	Rosen James M	\$177,000
05/24/2016	Warranty Deed	Arm's-length Residential	R Vallesderos Properties Inc	Development Today Llc	\$80,000
05/24/2016	Quit Claim Deed	Non-Arm's length	Berman Harvy, Berman Jody L	R Vallesderos Properties Nc	

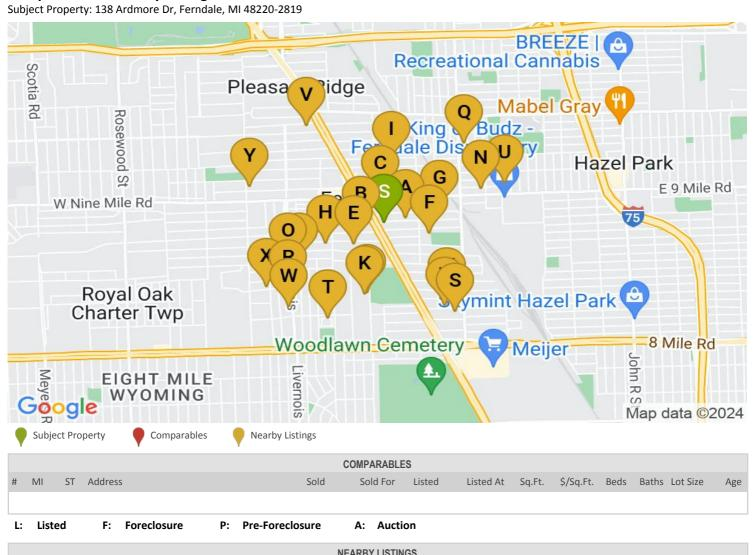
#### **Tax Status**

Assessor Parcel #: 24-25-34-204-007 Land Value: Total Taxable Value: \$109,660 Tax Year: 2023 Improvement Value: Property Tax: \$7,102

#### **Listing History**

Date	Action	Price	PPSF	DOM	Agent	Brokerage	MLS/Listing#
05/2017	Sold	\$177,000/est	\$131	141	Margie Farris	Keller Williams Royal Oak	217000223
01/2017	Fail - FAIL	\$179,900	\$133	1,051	Margie Farris	Keller Williams Royal Oak	217000208

## **Comparables & Nearby Listings**



				NE	ARBY LISTIN	GS						
#	MI	ST	Address	Sold	Sold For	Listed	Listed At	Sq.Ft.	\$/Sq.Ft.	Beds	Baths Lot Size	Age
А	0.13	Р	281 Ardmore Dr, Ferndale, Mi 48220	3/01/19	\$190,000	9/19/23	\$263,000	1,150	\$229	2	2	98
												$\overline{}$

I 0.41 P 500 E Lewiston Ave, Ferndale, Mi 48220 1/26/18 \$212,000 11/10/23 \$285,000 1,176 \$242 3 1 100  J 0.47 A 647 Saint Louis St, Ferndale, Mi 48220 2/25/22 \$110,000 12/09/23 \$200,000 709 \$282 2 1 4,792 103  K 0.48 P 629 Hancock Ct, Ferndale, Mi 48220 4/19/13 \$82,000 11/10/23 \$1,600 758 \$2 2 1 103  L 0.57 A 703 W Marshall St, Ferndale, Mi 48220 8/26/21 \$271,000 9/02/23 \$1,650 866 \$2 2 1 110  M 0.61 A 269 Jewell St, Ferndale, Mi 48220 11/29/21 \$215,000 1/02/24 \$238,900 1,330 \$180 3 1 5,053 85  N 0.61 A 1116 Vester St, Ferndale, Mi 48220 5/07/12 \$10,000 12/25/23 \$195,900 895 \$219 3 1 4,225 44	В	0.14	Р	223 Albany St, Ferndale, Mi 48220			10/06/23	\$349,000	1,385	\$252	3	2		88
E 0.23 P 369 Pearson St, Ferndale, Mi 48220 8/26/19 \$416,968 1/02/24 \$575,000 1,516 \$181 3 2 99   F 0.27 A 437 College St, Ferndale, Mi 48220 8/23/19 \$416,968 1/02/24 \$575,000 2,172 \$265 3 3 3 5    G 0.34 A 625 E Saratoga St, Ferndale, Mi 48220 1/06/24 \$349,900 1,410 \$248 3 2 5,445 55   H 0.37 P 541 Pearson St, Ferndale, Mi 48220 9/19/08 \$62,500 11/12/23 \$279,900 1,354 \$207 3 2 101   1 0.41 P 500 E Lewiston Ave, Ferndale, Mi 48220 1/26/18 \$212,000 11/10/23 \$285,000 1,176 \$242 3 1 100   1 0.47 A 647 Saint Louis St, Ferndale, Mi 48220 2/25/22 \$110,000 12/09/23 \$200,000 709 \$282 2 1 4,792 103   K 0.48 P 629 Hancock Ct, Ferndale, Mi 48220 4/19/13 \$82,000 11/10/23 \$1,600 758 \$2 2 1 101   1 0.57 A 703 W Marshall St, Ferndale, Mi 48220 8/26/21 \$271,000 9/02/23 \$1,650 866 \$2 2 1 101   1 0.61 A 269 Jewell St, Ferndale, Mi 48220 11/29/21 \$215,000 1/02/24 \$238,900 1,330 \$180 3 1 5,053 85   N 0.61 A 1116 Vester St, Ferndale, Mi 48220 5/07/12 \$10,000 12/25/23 \$195,900 895 \$219 3 1 4,225 44   O 0.63 A 771 W Marshall St, Ferndale, Mi 48220 10/14/21 \$95,000 12/06/23 \$200,000 7,150 \$155 2 1 6,229 101   P 0.65 A 251 Spencer St, Ferndale, Mi 48220 10/14/21 \$95,000 12/06/23 \$200,000 1,150 \$174 2 1 5,184 99   O 0.7 A 234 Mcdowell St, Ferndale, Mi 48220 10/14/21 \$95,000 12/06/23 \$257,500 1,251 \$206 3 2 87   R 0.71 P 324 Spencer St, Ferndale, Mi 48220 11/11/12 \$407 1/02/24 1,274 \$0 6 3 4,443 82   S 0.71 P 324 Spencer St, Ferndale, Mi 48220 1/11/12 \$407 1/02/24 1,274 \$0 6 3 4,443 82   S 0.71 P 324 Spencer St, Ferndale, Mi 48220 1/11/12 \$407 1/02/24 1,274 \$0 6 3 4,443 82   S 0.71 P 324 Spencer St, Ferndale, Mi 48220 1/06/23 \$149,000 12/25/23 \$320,000 861 \$223 2 1 4,443 75   V 0.78 A 259 W Oakridge St, Ferndale, Mi 48220 1/06/23 \$149,000 12/25/23 \$320,000 861 \$223 2 1 4,443 75   V 0.78 A 259 W Oakridge St, Ferndale, Mi 48220 1/06/23 \$149,000 12/25/23 \$320,000 861 \$223 2 1 4,443 75   V 0.78 A 259 W Oakridge St, Ferndale, Mi 48220 9/14/23 \$125,000 11/30/23 \$419,900 1,674 \$251 3 2 99   W 0.79 A 561 Livernois St, Ferndale, Mi 48220 9/14/23	С	0.19	Α	211 E 9 Mile Rd #201, Ferndale, Mi 48220	7/19/19	\$346,000	12/03/23	\$399,900	1,040	\$385	2	2	1,089	16
F 0.27 A 437 College St, Ferndale, Mi 48220 8/23/19 \$416,968 1/02/24 \$575,000 2,172 \$265 3 3 5 5 6 0.34 A 625 E Saratoga St, Ferndale, Mi 48220 1/06/24 \$349,900 1,410 \$248 3 2 5,445 55 H 0.37 P 541 Pearson St, Ferndale, Mi 48220 9/19/08 \$62,500 11/12/23 \$279,900 1,354 \$207 3 2 101 1 0.41 P 500 E Lewiston Ave, Ferndale, Mi 48220 1/26/18 \$212,000 11/10/23 \$285,000 1,176 \$242 3 1 100 1 0.41 P 500 E Lewiston Ave, Ferndale, Mi 48220 2/25/22 \$110,000 12/09/23 \$200,000 709 \$282 2 1 4,792 103 K 0.48 P 629 Hancock Ct, Ferndale, Mi 48220 4/19/13 \$82,000 11/10/23 \$1,600 758 \$2 2 1 103 10 10 10 10 10 10 10 10 10 10 10 10 10	D	0.19	Α	211 E 9 Mile Rd, Ferndale, Mi 48220			12/03/23	\$399,900	1,040	\$385	2	2	44	
6 0.34 A 625 E Saratoga St, Ferndale, Mi 48220	Е	0.23	Р	369 Pearson St, Ferndale, Mi 48220	8/06/98	\$97,000	11/30/23	\$275,000	1,516	\$181	3	2		99
H 0.37 P 541 Pearson St, Ferndale, Mi 48220 9/19/08 \$62,500 11/12/23 \$279,900 1,354 \$207 3 2 101 1 0.41 P 500 E Lewiston Ave, Ferndale, Mi 48220 1/26/18 \$212,000 11/10/23 \$285,000 1,176 \$242 3 1 200 1 0.47 A 647 Saint Louis St, Ferndale, Mi 48220 2/25/22 \$110,000 12/09/23 \$200,000 709 \$282 2 1 4,792 103 K 0.48 P 629 Hancock Ct, Ferndale, Mi 48220 4/19/13 \$82,000 11/10/23 \$1,600 758 \$2 2 1 4,792 103 L 0.57 A 703 W Marshall St, Ferndale, Mi 48220 8/26/21 \$271,000 9/02/23 \$1,650 866 \$2 2 1 100 M 0.61 A 269 Jewell St, Ferndale, Mi 48220 11/29/21 \$215,000 1/02/24 \$238,900 1,330 \$180 3 1 5,053 85 N 0.61 A 1116 Vester St, Ferndale, Mi 48220 5/07/12 \$10,000 12/25/23 \$195,900 895 \$219 3 1 4,225 44 O 0.63 A 771 W Marshall St, Ferndale, Mi 48220 10/14/21 \$95,000 12/06/23 \$200,000 1,150 \$174 2 1 5,184 99 O 0.7 A 2341 Mcdowell St, Ferndale, Mi 48220 7/29/13 \$32,500 11/29/23 \$257,500 1,251 \$206 3 2 87 R 0.71 A 695 Livernois St, Ferndale, Mi 48220 1/11/12 \$407 1/02/24 1,274 \$0 6 3 4,443 82 S 0.71 P 324 Spencer St, Ferndale, Mi 48220 3/30/01 \$117,900 11/03/23 \$179,900 1,170 \$154 3 1 95 T 0.71 A 500 Parkdale Ln, Ferndale, Mi 48220 4/28/17 \$325,000 11/29/23 \$320,000 1,674 \$251 3 2 99 W 0.79 A 561 Livernois St, Ferndale, Mi 48220 2/28/20 \$390,000 11/13/23 \$419,900 1,674 \$251 3 2 99 W 0.79 A 561 Livernois St, Ferndale, Mi 48220 2/28/20 \$390,000 11/13/23 \$419,900 1,103 \$281 3 2 79	F	0.27	Α	437 College St, Ferndale, Mi 48220	8/23/19	\$416,968	1/02/24	\$575,000	2,172	\$265	3	3		5
1 0.41 P 500 E Lewiston Ave, Ferndale, Mi 48220	G	0.34	Α	625 E Saratoga St, Ferndale, Mi 48220			1/06/24	\$349,900	1,410	\$248	3	2	5,445	55
J 0.47 A 647 Saint Louis St, Ferndale, Mi 48220 2/25/22 \$110,000 12/09/23 \$200,000 709 \$282 2 1 4,792 103  K 0.48 P 629 Hancock Ct, Ferndale, Mi 48220 4/19/13 \$82,000 11/10/23 \$1,600 758 \$2 2 1 103  L 0.57 A 703 W Marshall St, Ferndale, Mi 48220 8/26/21 \$271,000 9/02/23 \$1,650 866 \$2 2 1 110  M 0.61 A 269 Jewell St, Ferndale, Mi 48220 11/29/21 \$215,000 1/02/24 \$238,900 1,330 \$180 3 1 5,053 85  N 0.61 A 1116 Vester St, Ferndale, Mi 48220 5/07/12 \$10,000 12/25/23 \$195,900 895 \$219 3 1 4,225 44  O 0.63 A 771 W Marshall St, Ferndale, Mi 48220 10/14/21 \$95,000 12/06/23 \$200,000 1,150 \$174 2 1 5,184 99  Q 0.7 A 2341 Mcdowell St, Ferndale, Mi 48220 7/29/13 \$32,500 11/29/23 \$257,500 1,251 \$206 3 2 87  R 0.71 A 695 Livernois St, Ferndale, Mi 48220 1/11/12 \$407 1/02/24 1,274 \$0 6 3 4,443 82  S 0.71 P 324 Spencer St, Ferndale, Mi 48220 3/30/01 \$117,900 11/03/23 \$179,900 1,170 \$154 3 1 95  T 0.71 A 500 Parkdale Ln, Ferndale, Mi 48220 6/03/21 \$291,561 10/25/23 \$320,000 1,392 \$230 2 3 43,560 4  U 0.76 A 1914 Farrow St, Ferndale, Mi 48220 4/28/17 \$325,000 11/30/23 \$419,900 1,674 \$251 3 2 99  W 0.79 A 561 Livernois St, Ferndale, Mi 48220 2/28/20 \$390,000 11/13/23 \$30,900 1,103 \$281 3 2 79	Н	0.37	Р	541 Pearson St, Ferndale, Mi 48220	9/19/08	\$62,500	11/12/23	\$279,900	1,354	\$207	3	2		101
K 0.48 P 629 Hancock Ct, Ferndale, Mi 48220 4/19/13 \$82,000 11/10/23 \$1,600 758 \$2 2 1 103 L 0.57 A 703 W Marshall St, Ferndale, Mi 48220 8/26/21 \$271,000 9/02/23 \$1,650 866 \$2 2 1 110 M 0.61 A 269 Jewell St, Ferndale, Mi 48220 11/29/21 \$215,000 1/02/24 \$238,900 1,330 \$180 3 1 5,053 85 N 0.61 A 1116 Vester St, Ferndale, Mi 48220 5/07/12 \$10,000 12/25/23 \$195,900 895 \$219 3 1 4,225 44 O 0.63 A 771 W Marshall St, Ferndale, Mi 48220 10/14/21 \$95,000 12/06/23 \$200,000 1,150 \$174 2 1 5,184 99 C 0.7 A 2341 Mcdowell St, Ferndale, Mi 48220 7/29/13 \$32,500 11/29/23 \$257,500 1,251 \$206 3 2 87 R 0.71 A 695 Livernois St, Ferndale, Mi 48220 1/11/12 \$407 1/02/24 1,274 \$0 6 3 4,443 82 S 0.71 P 324 Spencer St, Ferndale, Mi 48220 3/30/01 \$117,900 11/03/23 \$179,900 1,170 \$154 3 1 95 T 0.71 A 500 Parkdale Ln, Ferndale, Mi 48220 10/06/23 \$149,000 12/27/23 \$192,000 861 \$223 2 1 4,443 75 V 0.78 A 259 W Oakridge St, Ferndale, Mi 48220 4/28/17 \$325,000 11/30/23 \$4,500 2,500 \$2 V 0.79 A 561 Livernois St, Ferndale, Mi 48220 9/14/23 \$125,000 11/30/23 \$30,000 1,103 \$281 3 2 79	I	0.41	Р	500 E Lewiston Ave, Ferndale, Mi 48220	1/26/18	\$212,000	11/10/23	\$285,000	1,176	\$242	3	1		100
L 0.57 A 703 W Marshall St, Ferndale, Mi 48220 8/26/21 \$271,000 9/02/23 \$1,650 866 \$2 2 1 110  M 0.61 A 269 Jewell St, Ferndale, Mi 48220 11/29/21 \$215,000 1/02/24 \$238,900 1,330 \$180 3 1 5,053 85  N 0.61 A 1116 Vester St, Ferndale, Mi 48220 5/07/12 \$10,000 12/25/23 \$195,900 895 \$219 3 1 4,225 44  O 0.63 A 771 W Marshall St, Ferndale, Mi 48220 10/14/21 \$95,000 12/06/23 \$200,000 1,150 \$155 2 1 6,229 101  P 0.65 A 251 Spencer St, Ferndale, Mi 48220 10/14/21 \$95,000 12/06/23 \$200,000 1,150 \$174 2 1 5,184 99  Q 0.7 A 2341 Mcdowell St, Ferndale, Mi 48220 7/29/13 \$32,500 11/29/23 \$257,500 1,251 \$206 3 2 87  R 0.71 A 695 Livernois St, Ferndale, Mi 48220 1/11/12 \$407 1/02/24 1,274 \$0 6 3 4,443 82  S 0.71 P 324 Spencer St, Ferndale, Mi 48220 3/30/01 \$117,900 11/03/23 \$179,900 1,170 \$154 3 1 95  T 0.71 A 500 Parkdale Ln, Ferndale, Mi 48220 6/03/21 \$291,561 10/25/23 \$320,000 1,392 \$230 2 3 43,560 4  U 0.76 A 1914 Farrow St, Ferndale, Mi 48220 4/28/17 \$325,000 11/30/23 \$419,900 1,674 \$251 3 2 99  W 0.79 A 561 Livernois St, Ferndale, Mi 48220 2/28/20 \$390,000 11/13/23 \$4,500 2,500 \$2  T 9 1022 Marshfield St, Ferndale, Mi 48220 9/14/23 \$125,000 12/28/23 \$309,900 1,103 \$281 3 2 79	J	0.47	Α	647 Saint Louis St, Ferndale, Mi 48220	2/25/22	\$110,000	12/09/23	\$200,000	709	\$282	2	1	4,792	103
M 0.61 A 269 Jewell St, Ferndale, Mi 48220	K	0.48	Р	629 Hancock Ct, Ferndale, Mi 48220	4/19/13	\$82,000	11/10/23	\$1,600	758	\$2	2	1		103
N 0.61 A 1116 Vester St, Ferndale, Mi 48220 5/07/12 \$10,000 12/25/23 \$195,900 895 \$219 3 1 4,225 44  O 0.63 A 771 W Marshall St, Ferndale, Mi 48220 1/09/24 \$139,000 896 \$155 2 1 6,229 101  P 0.65 A 251 Spencer St, Ferndale, Mi 48220 10/14/21 \$95,000 12/06/23 \$200,000 1,150 \$174 2 1 5,184 99  Q 0.7 A 2341 Mcdowell St, Ferndale, Mi 48220 7/29/13 \$32,500 11/29/23 \$257,500 1,251 \$206 3 2 87  R 0.71 A 695 Livernois St, Ferndale, Mi 48220 1/11/12 \$407 1/02/24 1,274 \$0 6 3 4,443 82  S 0.71 P 324 Spencer St, Ferndale, Mi 48220 3/30/01 \$117,900 11/03/23 \$179,900 1,170 \$154 3 1 95  T 0.71 A 500 Parkdale Ln, Ferndale, Mi 48220 6/03/21 \$291,561 10/25/23 \$320,000 1,392 \$230 2 3 43,560 4  U 0.76 A 1914 Farrow St, Ferndale, Mi 48220 10/06/23 \$149,000 12/27/23 \$192,000 861 \$223 2 1 4,443 75  V 0.78 A 259 W Oakridge St, Ferndale, Mi 48220 4/28/17 \$325,000 11/30/23 \$419,900 1,674 \$251 3 2 99  W 0.79 A 561 Livernois St, Ferndale, Mi 48220 2/28/20 \$390,000 11/13/23 \$4,500 2,500 \$2  V 0.82 P 1022 Marshfield St, Ferndale, Mi 48220 9/14/23 \$125,000 12/28/23 \$309,900 1,103 \$281 3 2 79	L	0.57	Α	703 W Marshall St, Ferndale, Mi 48220	8/26/21	\$271,000	9/02/23	\$1,650	866	\$2	2	1		110
O       0.63       A       771 W Marshall St, Ferndale, Mi 48220       1/09/24       \$139,000       896       \$155       2       1       6,229       101         P       0.65       A       251 Spencer St, Ferndale, Mi 48220       10/14/21       \$95,000       12/06/23       \$200,000       1,150       \$174       2       1       5,184       99         Q       0.7       A       2341 Mcdowell St, Ferndale, Mi 48220       7/29/13       \$32,500       11/29/23       \$257,500       1,251       \$206       3       2       87         R       0.71       A       695 Livernois St, Ferndale, Mi 48220       1/11/12       \$407       1/02/24       1,274       \$0       6       3       4,443       82         S       0.71       P       324 Spencer St, Ferndale, Mi 48220       3/30/01       \$117,900       11/03/23       \$179,900       1,170       \$154       3       1       95         T       0.71       A       500 Parkdale Ln, Ferndale, Mi 48220       6/03/21       \$291,561       10/25/23       \$320,000       1,392       \$230       2       3       43,560       4         U       0.76       A       1914 Farrow St, Ferndale, Mi 48220       10/06/23       \$149,000 <td>М</td> <td>0.61</td> <td>Α</td> <td>269 Jewell St, Ferndale, Mi 48220</td> <td>11/29/21</td> <td>\$215,000</td> <td>1/02/24</td> <td>\$238,900</td> <td>1,330</td> <td>\$180</td> <td>3</td> <td>1</td> <td>5,053</td> <td>85</td>	М	0.61	Α	269 Jewell St, Ferndale, Mi 48220	11/29/21	\$215,000	1/02/24	\$238,900	1,330	\$180	3	1	5,053	85
P 0.65 A 251 Spencer St, Ferndale, Mi 48220 10/14/21 \$95,000 12/06/23 \$200,000 1,150 \$174 2 1 5,184 99  Q 0.7 A 2341 Mcdowell St, Ferndale, Mi 48220 7/29/13 \$32,500 11/29/23 \$257,500 1,251 \$206 3 2 87  R 0.71 A 695 Livernois St, Ferndale, Mi 48220 1/11/12 \$407 1/02/24 1,274 \$0 6 3 4,443 82  S 0.71 P 324 Spencer St, Ferndale, Mi 48220 3/30/01 \$117,900 11/03/23 \$179,900 1,170 \$154 3 1 95  T 0.71 A 500 Parkdale Ln, Ferndale, Mi 48220 6/03/21 \$291,561 10/25/23 \$320,000 1,392 \$230 2 3 43,560 4  U 0.76 A 1914 Farrow St, Ferndale, Mi 48220 10/06/23 \$149,000 12/27/23 \$192,000 861 \$223 2 1 4,443 75  V 0.78 A 259 W Oakridge St, Ferndale, Mi 48220 4/28/17 \$325,000 11/30/23 \$419,900 1,674 \$251 3 2 99  W 0.79 A 561 Livernois St, Ferndale, Mi 48220 2/28/20 \$390,000 11/13/23 \$4,500 2,500 \$2  X 0.82 P 1022 Marshfield St, Ferndale, Mi 48220 9/14/23 \$125,000 12/28/23 \$309,900 1,103 \$281 3 2 79	N	0.61	Α	1116 Vester St, Ferndale, Mi 48220	5/07/12	\$10,000	12/25/23	\$195,900	895	\$219	3	1	4,225	44
Q 0.7 A 2341 Mcdowell St, Ferndale, Mi 48220 7/29/13 \$32,500 11/29/23 \$257,500 1,251 \$206 3 2 87  R 0.71 A 695 Livernois St, Ferndale, Mi 48220 1/11/12 \$407 1/02/24 1,274 \$0 6 3 4,443 82  S 0.71 P 324 Spencer St, Ferndale, Mi 48220 3/30/01 \$117,900 11/03/23 \$179,900 1,170 \$154 3 1 95  T 0.71 A 500 Parkdale Ln, Ferndale, Mi 48220 6/03/21 \$291,561 10/25/23 \$320,000 1,392 \$230 2 3 43,560 4  U 0.76 A 1914 Farrow St, Ferndale, Mi 48220 10/06/23 \$149,000 12/27/23 \$192,000 861 \$223 2 1 4,443 75  V 0.78 A 259 W Oakridge St, Ferndale, Mi 48220 4/28/17 \$325,000 11/30/23 \$419,900 1,674 \$251 3 2 99  W 0.79 A 561 Livernois St, Ferndale, Mi 48220 9/14/23 \$125,000 12/28/23 \$309,900 1,103 \$281 3 2 79	0	0.63	Α	771 W Marshall St, Ferndale, Mi 48220			1/09/24	\$139,000	896	\$155	2	1	6,229	101
R 0.71 A 695 Livernois St, Ferndale, Mi 48220 1/11/12 \$407 1/02/24 1,274 \$0 6 3 4,443 82 S 0.71 P 324 Spencer St, Ferndale, Mi 48220 3/30/01 \$117,900 11/03/23 \$179,900 1,170 \$154 3 1 95 T 0.71 A 500 Parkdale Ln, Ferndale, Mi 48220 6/03/21 \$291,561 10/25/23 \$320,000 1,392 \$230 2 3 43,560 4 U 0.76 A 1914 Farrow St, Ferndale, Mi 48220 10/06/23 \$149,000 12/27/23 \$192,000 861 \$223 2 1 4,443 75 V 0.78 A 259 W Oakridge St, Ferndale, Mi 48220 4/28/17 \$325,000 11/30/23 \$419,900 1,674 \$251 3 2 99 W 0.79 A 561 Livernois St, Ferndale, Mi 48220 2/28/20 \$390,000 11/13/23 \$4,500 2,500 \$2 96 X 0.82 P 1022 Marshfield St, Ferndale, Mi 48220 9/14/23 \$125,000 12/28/23 \$309,900 1,103 \$281 3 2 79	Р	0.65	Α	251 Spencer St, Ferndale, Mi 48220	10/14/21	\$95,000	12/06/23	\$200,000	1,150	\$174	2	1	5,184	99
S       0.71       P       324 Spencer St, Ferndale, Mi 48220       3/30/01       \$117,900       11/03/23       \$179,900       1,170       \$154       3       1       95         T       0.71       A       500 Parkdale Ln, Ferndale, Mi 48220       6/03/21       \$291,561       10/25/23       \$320,000       1,392       \$230       2       3       43,560       4         U       0.76       A       1914 Farrow St, Ferndale, Mi 48220       10/06/23       \$149,000       12/27/23       \$192,000       861       \$223       2       1       4,443       75         V       0.78       A       259 W Oakridge St, Ferndale, Mi 48220       4/28/17       \$325,000       11/30/23       \$419,900       1,674       \$251       3       2       99         W       0.79       A       561 Livernois St, Ferndale, Mi 48220       2/28/20       \$390,000       11/13/23       \$4,500       2,500       \$2       96         X       0.82       P       1022 Marshfield St, Ferndale, Mi 48220       9/14/23       \$125,000       12/28/23       \$309,900       1,103       \$281       3       2       79	Q	0.7	Α	2341 Mcdowell St, Ferndale, Mi 48220	7/29/13	\$32,500	11/29/23	\$257,500	1,251	\$206	3	2		87
T 0.71 A 500 Parkdale Ln, Ferndale, Mi 48220 6/03/21 \$291,561 10/25/23 \$320,000 1,392 \$230 2 3 43,560 4 U 0.76 A 1914 Farrow St, Ferndale, Mi 48220 10/06/23 \$149,000 12/27/23 \$192,000 861 \$223 2 1 4,443 75 V 0.78 A 259 W Oakridge St, Ferndale, Mi 48220 4/28/17 \$325,000 11/30/23 \$419,900 1,674 \$251 3 2 99 W 0.79 A 561 Livernois St, Ferndale, Mi 48220 2/28/20 \$390,000 11/13/23 \$4,500 2,500 \$2 96 X 0.82 P 1022 Marshfield St, Ferndale, Mi 48220 9/14/23 \$125,000 12/28/23 \$309,900 1,103 \$281 3 2 79	R	0.71	Α	695 Livernois St, Ferndale, Mi 48220	1/11/12	\$407	1/02/24		1,274	\$0	6	3	4,443	82
U       0.76       A       1914 Farrow St, Ferndale, Mi 48220       10/06/23       \$149,000       12/27/23       \$192,000       861       \$223       2       1       4,443       75         V       0.78       A       259 W Oakridge St, Ferndale, Mi 48220       4/28/17       \$325,000       11/30/23       \$419,900       1,674       \$251       3       2       99         W       0.79       A       561 Livernois St, Ferndale, Mi 48220       2/28/20       \$390,000       11/13/23       \$4,500       2,500       \$2       96         X       0.82       P       1022 Marshfield St, Ferndale, Mi 48220       9/14/23       \$125,000       12/28/23       \$309,900       1,103       \$281       3       2       79	S	0.71	Р	324 Spencer St, Ferndale, Mi 48220	3/30/01	\$117,900	11/03/23	\$179,900	1,170	\$154	3	1		95
V       0.78       A       259 W Oakridge St, Ferndale, Mi 48220       4/28/17       \$325,000       11/30/23       \$419,900       1,674       \$251       3       2       99         W       0.79       A       561 Livernois St, Ferndale, Mi 48220       2/28/20       \$390,000       11/13/23       \$4,500       2,500       \$2       96         X       0.82       P       1022 Marshfield St, Ferndale, Mi 48220       9/14/23       \$125,000       12/28/23       \$309,900       1,103       \$281       3       2       79	Т	0.71	Α	500 Parkdale Ln, Ferndale, Mi 48220	6/03/21	\$291,561	10/25/23	\$320,000	1,392	\$230	2	3	43,560	4
W       0.79       A       561 Livernois St, Ferndale, Mi 48220       2/28/20       \$390,000       11/13/23       \$4,500       2,500       \$2       96         X       0.82       P       1022 Marshfield St, Ferndale, Mi 48220       9/14/23       \$125,000       12/28/23       \$309,900       1,103       \$281       3       2       79	U	0.76	Α	1914 Farrow St, Ferndale, Mi 48220	10/06/23	\$149,000	12/27/23	\$192,000	861	\$223	2	1	4,443	75
X 0.82 P 1022 Marshfield St, Ferndale, Mi 48220 9/14/23 \$125,000 12/28/23 \$309,900 1,103 \$281 3 2 79	V	0.78	Α	259 W Oakridge St, Ferndale, Mi 48220	4/28/17	\$325,000	11/30/23	\$419,900	1,674	\$251	3	2		99
	W	0.79	Α	561 Livernois St, Ferndale, Mi 48220	2/28/20	\$390,000	11/13/23	\$4,500	2,500	\$2				96
Y 0.83 A 1924 Pinecrest Dr, Ferndale, Mi 48220 8/16/19 \$201,500 1/06/24 \$2,000 1,206 \$2 3 2 99	X	0.82	Р	1022 Marshfield St, Ferndale, Mi 48220	9/14/23	\$125,000	12/28/23	\$309,900	1,103	\$281	3	2		79
	Υ	0.83	Α	1924 Pinecrest Dr, Ferndale, Mi 48220	8/16/19	\$201,500	1/06/24	\$2,000	1,206	\$2	3	2		99

A: Active P: Pending C: Contingent



























## Statistics for Ferndale, MI

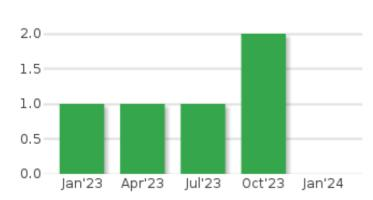


1.05 % Last 30 Days Price Change



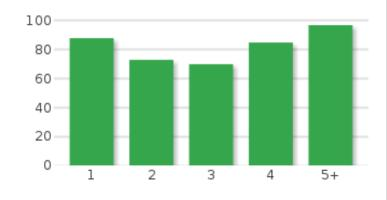
1.89 % Last 30 Days Rent Change

### **New Pre-Foreclosures**





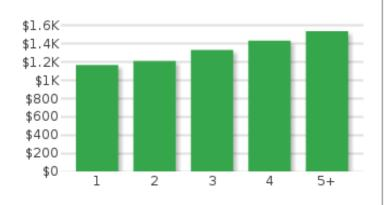
## **Average Days on Market**



#### **List Price vs. Sale Price**



## **Average Monthly Rent**



## Days on Market vs. Inventory



## Statistics for Ferndale, MI

Market Trend	Last 30 Days	Market Trend	Last 6 Months
0 %	0 %	0 %	0 %
63	19	595	251
New Listings	Closed Sales	New Listings	Closed Sales
Listing Trend	Last 30 Days	Listing Trend	Last 6 Months
0 %	3.49 %	0 %	1.76 %
47	\$213,731	392	\$200,876
Homes for Sale	Average List Price	Homes for Sale	Average List Price
0.43 %	31.71 %	3.08 %	-5.59 %
\$179	97	\$173	117
Average List \$ / SqFt	Average DOM	Average List \$ / SqFt	Average DOM
Sales Trend	Last 30 Days	Sales Trend	Last 6 Months
-100 %	O %  Average Sale Price	0 %	0.34 %
0		268	\$208,763
Homes Sold		Homes Sold	Average Sale Price
0 % Average Sale \$ / SqFt	5.42 %	-0.83 %	-11.66 %
	57	\$189	75
	Average DOM	Average Sale \$ / SqFt	Average DOM